

Heavy-Duty 3	6" (914mm) Gas Range
LEGEND [™]		Quantity _
_		Project _

Item No.	
Project	
Quantity	

(-15) Top Series



Model 136-15

SHORT/BID SPECIFICATION

Range shall be a Montague *Legend* Model [Specify one]:

- 136-15, with front-vented 40,000 BTU/hr conventional oven with counterweighted door, porcelainized steel interior, three-position rack guides and one wire pan rack standard;
- □ **V136-15**, with indirect-fired 40,000 BTU/hr convection oven with counterweighted door, porcelainized steel interior, five-position rack guides and three wire pan racks standard;
- ☐ **36-15**, with open front cabinet base with two shelves;
- ☐ M36-15, with 28" (711mm) high modular stand with stainless steel tubular leas:
- ...a 36" (914mm) wide heavy duty gas-fired unit with one 40,000 BTU/ hr, 18" (457mm) wide Even Heat hot top; and one 35,000 BTU/hr, 18" (457mm) wide (French style) hot top with ring and cover positioned at front of cast iron plate; provided with individual burner controls and automatic standing pilots; with stainless steel front and exterior bottom, black painted sides and back, 4" (102mm) high flue riser and 3" (76mm) deep front rail standard; plus all the features listed and options/accessories checked:

RANGE TOP FEATURES:

One 18" wide x 31" deep (457 x 787mm) Even Heat hot top positioned left with:

- Heavy cast iron precision-ground plate
- Two cast iron, Even Heat 20,000 BTU/hr burners
- Heat transfer studs cast in plate bottom
- 2" (51mm) side and front flanges isolate heat under plate
- Insulating partition between top sections

MODEL GUIDE					
Model No.	Base Style/Type	-15 Range Top			
136-15	With Standard Oven				
V136-15	With Convection Oven				
36-15	With Cabinet Base				
M36-15	With Modular Stand				

One 18" wide x 31" deep (457 x 787mm) French-type hot top positioned right with:

- Heavy cast iron precision ground plate
- Front-positioned removable ring & cover
- Front-fired, banjo-type 35,000 BTU/hr burner
- Heat transfer studs cast in plate bottom
- 2" (51mm) side and front flanges isolate heat under plate
- Insulating partition between top sections
- Sloped, brick-lined flues for better heat transfer
- Drip pan positioned under burners

STANDARD (136-15 MODEL) OVEN FEATURES:

- 26-5/8" wide x 28" deep x 15" high (676 x 711 x 381mm) cooking
- Accepts 18" x 26" (457 x 660mm) pans sideways or lengthwise
- Front-venting oven design for more even cooking
- Heavy-duty counterweighted oven door no springs
- Three-position adjustable nickel-plated rack supports, with one rack standard
- Interior panels and door porcelain-lined for long life & easy cleaning
- Low-to-500°F (260°C) thermostat mounted in insulated cool zone
- 40,000 BTU/hr cast iron burner with automatic ignition safety pilot

CONVECTION (V136-15 MODEL) OVEN FEATURES:

- 26-5/8" wide x 22-1/4" deep x 15" high (676 x 565 x 381mm) cooking compartment
- Muffled, indirect-fired design with blower, for fast-even cooking
- Heavy-duty counterweighted oven door no springs
- Five-position adjustable nickel-plated rack supports, with three
- Interior panels and door porcelain lined for long life & easy cleaning
- Low-to-500°F (260°C) thermostat mounted in insulated cool zone
- 40,000 BTU/hr cast iron burner with automatic ignition safety pilot
- 6' (1829mm) cord with 3-prong plug (grounding NEMA 5-15P)

STANDARD CONSTRUCTION FEATURES:

- Satin finish stainless steel front and exterior bottom with 3" (76mm)
- Other surfaces painted black with electrolytic zinc undercoating
- Stainless steel 4" (102mm) rear flue riser standard
- 6" (152mm) adjustable stainless steel legs standard (Except M36-15 Model)
- 28" (711mm) stainless steel tubular legs standard with M36-15 Model
- Cabinet base with sides, back panel and two shelves on 36-15 Model
- 1-1/4" NPT front gas manifold with 1/2 union on each end

AGENCY APPROVALS:

- NSF Listed
- ETL Design Certified to ANSI Z83.11 CSA 1.8
- CE Approved EN 203-1

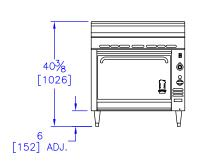


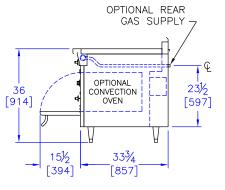
Item No.		
Project		

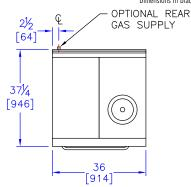
EGEND" Heavy-Duty 36" (914mm) Gas Range

110]000		
J		
Juantity		

(-15) Top Series







FRONT VIEW

RIGHT SIDE VIEW

TOP VIEW

OPTIONS GUIDE:

Top Range:

☐ 42" (1067mm) range depth [Add Suffix: **-40**]

Oven:

- ☐ Cast iron oven bottom
- ☐ Extra oven racks: ____ea
- ☐ 650°F (343°C) finishing oven with cast iron oven bottom-includes cast iron oven bottom option [see Heavy Duty option page HDS-48]

Back Panels/Shelves:

- ☐ 18" (457mm) high back
- ☐ Single high shelf
- ☐ Double high shelf
- 6" (152mm) wide stainless steel plate shelf
- \square 8" (203mm) wide stainless steel plate shelf
- ☐ Cabinet Base Door

Finish:

- ☐ Stainless steel left side panel
- ☐ Stainless steel right side panel
- ☐ Stainless steel back panel
- Stainless steel shelves and sides [36-15 Cabinet Model]

Special Finish: [Consult Factory]

Manifolds: [Left rear with pressure regulator]:

☐ 1" NPT up to 400,000 BTU/hr

Manifold Cap: \square left side \square right side

Stainless Manifold Cover:

☐ left side ☐ right side

Electrical (V136):

- ☐ 120 V, 1-phase, 60 Hz, 3.4 A
- (standard, with 6' (1.8m) NEMA 5-15P power cord)
- ☐ 208-240 V, 1-phase, 60 Hz, 1.7 A
- ☐ 230 V, 1-phase, 50 Hz, 3.9 A

Controls: [see Heavy Duty option page HDS-48]

- ☐ Electronic rangetop pilot ignition; electronic
- oven control (V136 & 136 ovens only)

 ☐ ☐ Flame failure rangetop safety valves
- ☐ ☐ Electronic rangetop pilot ignition & flame
- failure rangetop safety valves; electronic oven control (V136 & 136 ovens only)

General:

- ☐ Casters set of four 5" (127mm) casters
- ☐ Flanged feet with holes
- Flex Connector Kit ☐ [1"] NPT:
- ☐ 3' (914mm) ☐ 4' (1219mm)
- Security Options/Prison Package

[Consult Factory]

International Approvals:

- ☐ CE Conformite Europeenne EN203-1

 Includes flame failure valve option
- ☐ Canadian Approval

INSTALLATION REQUIREMENTS & SHIPPING INFORMATION

- 1.Ovens & ranges must be installed in accordance with local codes or in their absence with the National Fuel Gas Code: ANSI Z223.1; CAN/CGA-B149.1 Natural Gas and Propane Installation Code as applicable. Compliance with codes is the responsibility of the Owner and Installer
- An adequate ventilation system is required. Refer to National Fire Protection Association No. 96, Standard for Ventilation Control and Fire Protection of Commercial Cooking Operations.
- This appliance is intended for commercial use by professionally trained personnel. NOT intended for Residential Use.
- **4.** Specify installation elevation: ______ if above 2,000 ft (610m).
- 5. GAS INLET SIZE (All Models): 1-1/4 NPT front manifold with 1/2 union on each end provided for battery connection. A properly sized gas pressure regulator must be furnished by the Installer.
- 6. The incoming gas line pressure into the regulator should be 8"-14" w.c. for natural gas, and 12"-14" w.c. for propane gas.

Minimum Clearances	Combustible Construction	Noncombustible Construction		
From Back Wall*	2" (51mm) 0"			
Left & Right Side	6" (152mm)	0"		
With 6" (152mm) legs	Suitable for installation on combustible floors			

*V136 models require 2" (51mm) for motor clearance at rear.

Curb installation requires a minimum toe space depth of 2" (51mm). Consult factory for details on installing convection oven range bases on curbs.

	Specify Type of Gas:	☐ Natural	☐ Propane	☐ FFV	Electrical			Cube
	Gas Delivery Pressure:	6.0" WC	10.0" WC	Natural/Propane	120V	Shipping	Shipping	(Crated)
Models:	Burners	BTU/hr (kW)	BTU/hr (kW)	BTU/hr* (kW)	Amperage	Weight	Class	`ft³/m³´
136-15	4	115,000 (33.7)	115,000 (33.7)	110,000 (32.2)		616 lbs (279 kg)	85	32/.9
V136-15	4	115,000 (33.7)	115,000 (33.7)	110,000 (32.2)	3.4	640 lbs (290 kg)	85	32/.9
36-15	3	75,000 (22.0)	75,000 (22.0)	70,000 (20.5)		430 lbs (195 kg)	85	27/.75
M36-15	3	75,000 (22.0)	75,000 (22.0)	70,000 (20.5)		360 lbs (163 kg)	85	13/.4

Entry Clearance: 30" (762mm) uncrated, with legs removed [All Models]

Due to continuous product improvements, specifications are subject to change without notice.





